## **DT1315A3 Tunnel Diode Detector**

13.0 to 15.0 GHz Negative Polarity, SMA Connector, Bias Detector with  $50\Omega$  SMA Male to SMA Female Female Video Out Operating from 13.0 to 15.0 GHz



"A3" pkg. P/N DT1315A3



**Product Export Classification** ECCN: EAR 99 (Unless otherwise specified) HTS: 8542330000

CONFIGURATION	
Bias Type	No Bias
Detector Polarity, Note 3	Negative [-]
Body Style	Coaxial
RF Input Connector	SMA [Male]
RF Input Impedance	50 Ω
Video Output Connector	SMA [Female]
Detector Type	Narrow Band

#### NOTES:

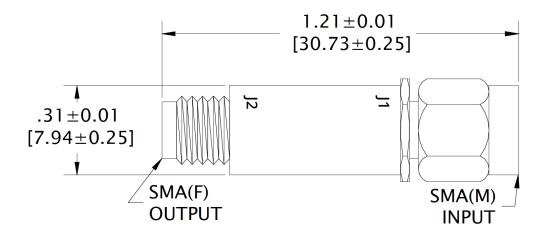
- 1. TSS is measured with a video amplifier having at least 50dB gain, <3dB NF and 2 MHz video bandwidth.
- 2. Typical values are measured at +25°C and are not guaranteed.
- 3. Negative output polarity is standard. Add P to the end of the model number for positive polarity, ex. DT1315PA3 Pos(+)
- 4. To select a package, refer to pg. 2 and insert package name, ex. NB. Order P/N D1315NB (polarity + or -)

PRODUCT FEATURES	
No bias required	
Extremely low video output resistance (125 $\Omega$ typ)	
Extremely fast pulse response (5 nsec risetime typ)	
Excellent frequency response	
Excellent dynamic range & loaded voltage output sensitivity	
Negative Polarity is Standard	
High Reliability Hermetically Sealed Coax	
RoHS Compliant	

ELECTRICAL SPECIFICATIONS	
Frequency Range [GHz]	13.0 to 15.0
Voltage Sensitivity [mV/mW], typ.	1000
Tss [dB], Note 1, typ.	-50
VSWR, typ.	2.7:1
Flatness [±dB], typ.	0.3
Video Cap [pF], typ.	10

MAXIMUM RATINGS	
Max. Input Power [dBm]	13
Storage Temperature [deg. °]	-65° to +125 ° C
Operating Temperature [deg. °]	-65° to +115 ° C
Specifications @ [° C]	25

### A3 Outline Drawing



### About EclipseMDI

ECLIPSE Microdevices is located in San Jose, California. ECLIPSE has been developing high performance analog semiconductors for use in wireless radio frequency (RF), microwave, and millimeter wave for commercial and industrial applications. ECLIPSE has formed a strategic alliances - with foundries that features leading state-of-the-art process technologies and with manufacturing facilities for high-volume production of innovative RFIC's.







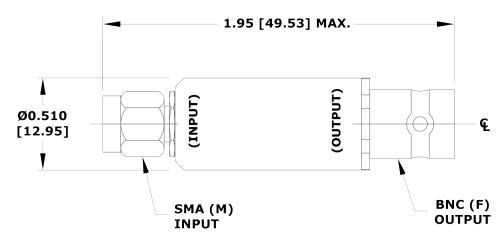
# **DT1315A3 Tunnel Diode Detector**

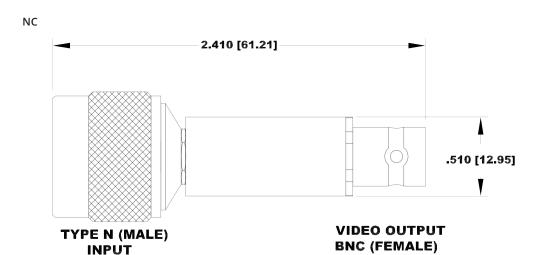
13.0 to 15.0 GHz Negative Polarity, SMA Connector, Bias Detector with  $50\Omega$  SMA Male to SMA Female Female Video Out Operating from 13.0 to 15.0 GHz



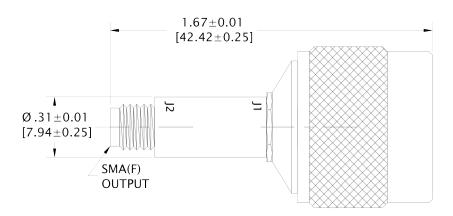
### **Outline Drawings**

NB





Ν



TYPE "N" MALE - INPUT CONNECTOR

**EclipseMDI** 

1.408.526.1100